



State of Palestine Ministry of Education & Higher Education

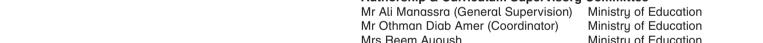
English Palestine

PUPIL'S BOOK 1B

Authorship & Curriculum Supervisory Committee

Mr Ali Manassra (General Si Mr Othman Diab Amer (Cool Mrs Reem Ayoush Dr Samir M Rammal Dr Hazem Y Najjar Ms Fatimah Easa Qassem Mr Omar Abdullah Sabbah Mr Imad Abdullah Jbour Mr Hassan Kharableyeh Ms Rula Naji Khalil Ms Sana Abed Wazwaz Ms Tharwat Shukri Mr Mohammad Nassar Ministry of Education
Ministry of Education
Ministry of Education
Ministry of Education
Birzeit University
Bethlehem University
Ministry of Education





 \bigoplus



Authorship Supervisory Committee (original edition)

Dr Hazem Y Najjar (Head)

Dr Salem Aweiss

Dr Omar Abu Al-Hummos

Mr Othman Diab Amer (Rapporteur)

Bethlehem University

Birzeit University

Al-Quds University

Ministry of Education

English Language Curriculum Team (original edition)

Dr Hazem Y Najjar Bethlehem University Dr Salem Aweiss Birzeit University Dr Omar Abu Al-Hummos Al-Quds University Dr Odeh J Odeh Al-Najah University Hebron University Dr Samir M Rammal Dr Nazmi Al-Masri Gaza Islamic University Ms I'tidal Abu Hamdiyah Ministry of Education Ministry of Education Ms Majedah Dajani Mr Imad Jabir Hebron University Mr Suhail Murtaja Ministry of Education Mr Othman Diab Amer (Rapporteur) Ministry of Education







Contents

| Uni | t and contexts | Language | page |
|-----|---|--|------|
| 10 | Let's play! - Talking about toys - Showing where something is | ball, doll, yo-yo, kite, balloon, skates Where's my ball? Here! There! | 4 |
| 11 | Transport - Talking about transport - Talking about quantities | car, bus, bike, van, taxi How many taxis? Five taxis. | 10 |
| 12 | Colours - Identifying colours - Saying what colour something is | red, green, white, blue, black, yellow, umbrella What colour? Red and black. | 16 |
| 13 | My clothes - Identifying clothes - Describing clothes using colours | t-shirt, shoes, shorts, jeans, dress, skirt a red skirt, blue jeans | 22 |
| 14 | Revision | Revision of the language in Units 10-13 | 28 |
| 15 | My bedroom - Talking about your bedroom - Saying where things are | bed, table, chair, box, window, door It's in/on/under the bed. | 34 |
| 16 | In my country - Talking about things that grow in Palestine - Describing size | orange, lemon, grape, apple, banana, fig, olive It's (very) big/small. | 40 |
| 17 | My friends - Introducing and describing a friend - Using simple instructions | This is my friend. I'm short. He's/She's tall. Stand up. Sit down. Jump up and down. | 46 |
| 18 | Revision | Revision of the language in Units 15-17 | 52 |
| Pic | ture dictionary | | 58 |
| The | e alphabet | | 62 |





Let's play!

Period 1








Listen and say. 🕥 🗩










Where's my doll?

Here!

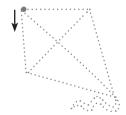
Thank you.

Period 2

Trace and find. Say. 🥒 🗟 💆



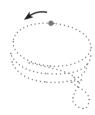












Look. Count and write. 🗟 🖟




























Listen and say.












Unit 10 Period 4

Match and say. 🥒 与















Pind and circle. 🗟 🖟





skate



kite

y



yo-yo

l



balloon

0



doll

b

(



ball













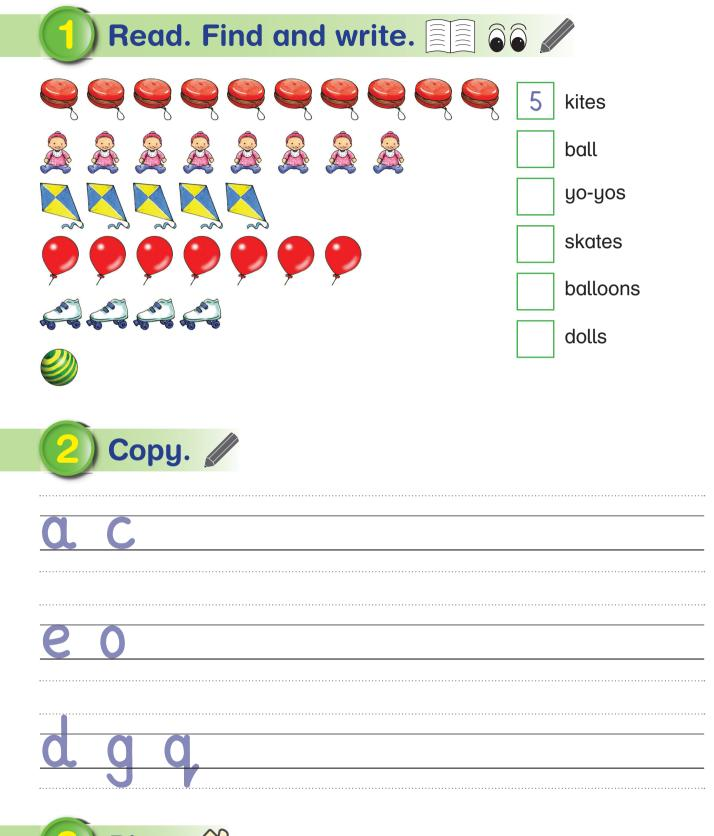


Pencil.

4 pencils.

8

Unit 10 Period 6





In Unit 10 children learned: to talk about toys to ask and say where something is using here and there






Transport

Period 1

Listen and find.





Listen and say. 🕡 🗩

































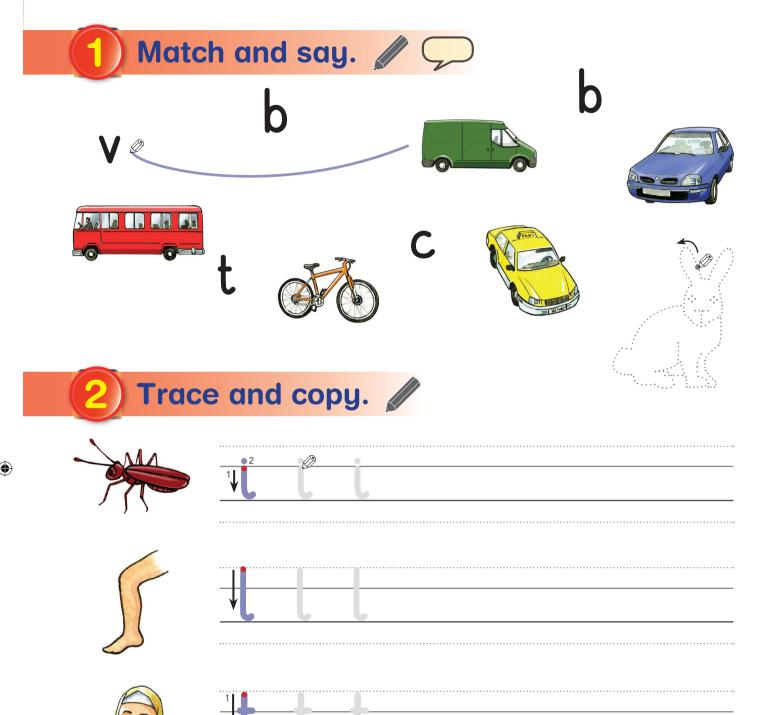


Say. 🗩





9780230409873_text.indd 10










2 Listen and say. 🎧 💭





How many taxis?


12

buses

bikes

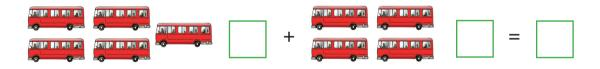
car

Read. Find and write.



| | | vuris |
|------------|--|-------|
| %] | | taxis |
| | | |

Count and write. Say.










Unit 11 Period 5





Listen and say. 🕡 🖵















How many taxis and bikes?



Unit 11 Period 6

Find and circle. 🗟 🖟

b



bus



rabbit



milk



melon

h



head



hand



car bus taxi van bike











<u>_v</u>_an

____ike

___axi

____ar

___us



In Unit 11 children learned: to talk about transport

to ask how many and to answer using the numbers I-I0

Colours

Period 1








Listen and say.










What colour?

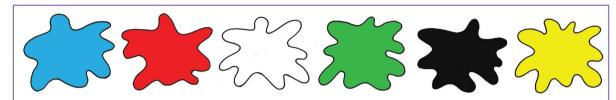



bhp

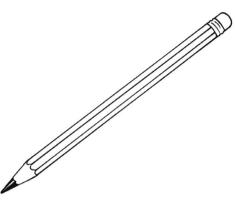



Choose and colour. Say. 🥒 🖵











Trace and copy.





| 1 | 2 | | |
|---|---|---|---|
| | 7 | h | |
| Y | | | U |



| 1 | | 2 | | | | | | |
|---|---|---|--|------|------|--|--|--|
| | | 7 | | | | | | |
| 1 | N | | | | | | | |



| <u> </u> |
|----------|
| |



Unit 12 Period 3



Listen and say. 🞧 🗩



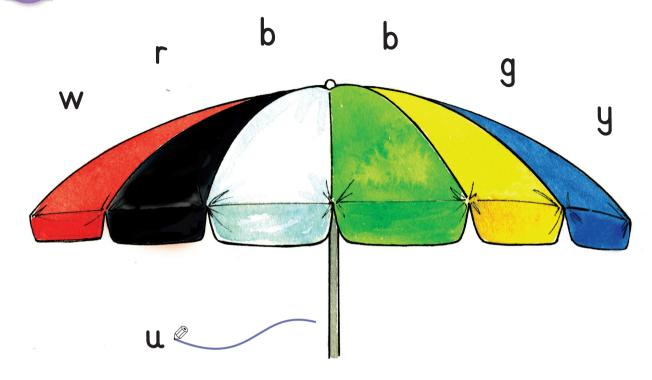




Umbrella 3. What colour?

Unit 12 Period 4







Van







w sig white





olive





nut



water



zebra







Listen and write.





What colour?



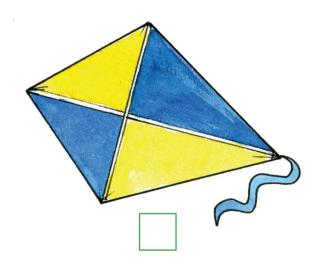
Listen and say. 🕡 🗩
















Say. 💭

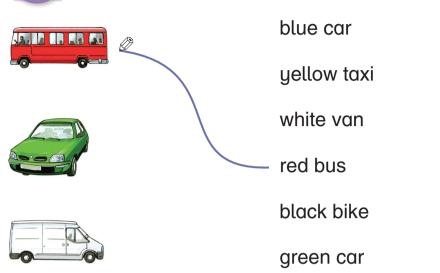


What colour?

Unit 12 Period 6














Read. Match and colour.



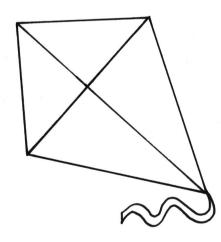




blue book







green and yellow kite



In Unit 12 children learned: to ask and say what colour something is to describe things using colours



My clothes

Period 1





Listen and say.













Match and say.



























| 2 | |
|---|----|
| | mm |
| | |















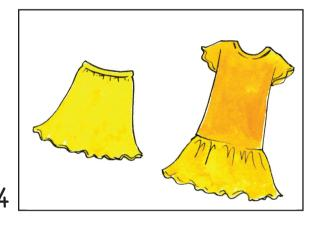
Listen and circle. 🦳 🥢


Listen and say. 🎧 💭
















Unit 13 Period 4

Read and colour.



blue jeans yellow and green t-shirt blue and yellow shoes black and red skirt red shorts green and white dress



Find and circle. 🔓 🖟









juice



zebra





dress



shoes



skirt






shorts




t-shirt










Listen and colour.





26

Unit 13 Period 6









skirt t-shirt shoes dress shorts jeans













black shoes

green _____

blue _____

red _____

yellow _____

white _____



Draw and colour. Write.



red blue black yellow white green

t-shirt skirt dress shorts jeans shoes

| (3) | Play. | 53 |
|-----|-------|----|
| | | |

In Unit 13 children learned: to talk about clothes to describe clothes using colours




Revision

Period 1





Listen and say. \bigcap








9780230409873_text.indd 28 **(** 04/05/2012 10:40






green yellow white red black blue



_w_hite



__ellow



___reen



___lue



___ed



__lack






| 1 | 6 | | | | | | | | | | | | | | | | | | | | | | | | | | | | | |
|------|------|------|------|------|------|------|------|--|------|------|------|--|--|--|--|------|------|--|--|--|------|--|------|--|--|------|--|------|------|--|
| | | | | | | | | | | | | | | | | | | | | | | | |
| | | | | | | | | | | | | | | | | | | | | | | | | | | | | | | |











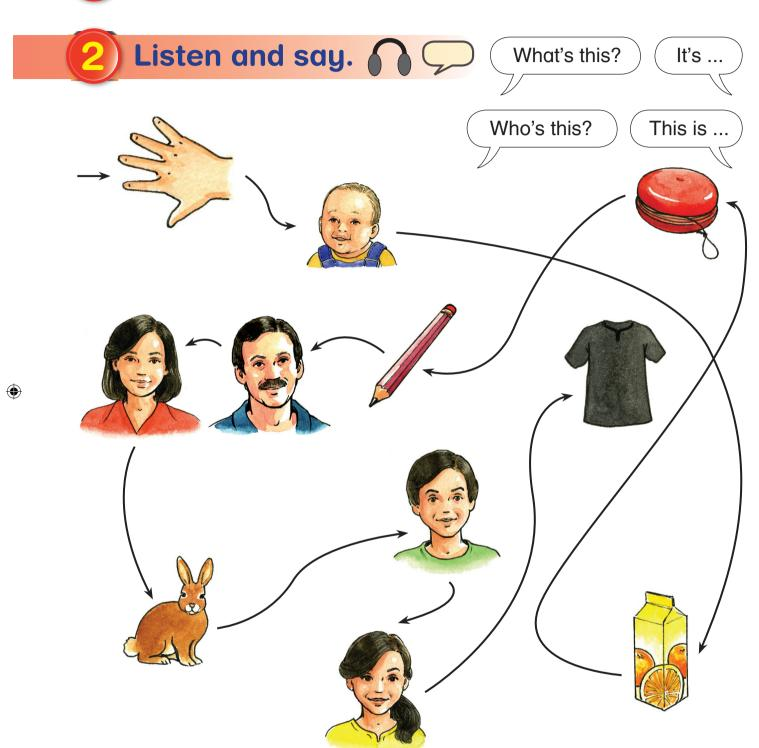




| 1 | | | |
|---|--|--|--|
| | | | |

Unit 14 Period 2











blue white green red yellow black







___ desk



_ book



___ and ____ umbrella



_ t-shirt

Count and write.



























2 Listen and say. 🞧 💭





How many skirts?















baby





pencil





yellow





shorts



skirt



t-shirt





book



water



Match and say.





How many?



What colour?

Where's my ball?

Who's this?

What's this?

This is Mum.

It's a zebra.

Four.

Red.

Here!

In Unit 14 children revised the language learned in Units 10–13

04/05/2012 10:40



My bedroom

Period 1











What's this?

It's a bed.


















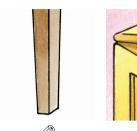






Match and say.





























Trace and copy.













| 1 | |
|-------|--|
| /2 | |
| N. A. | |
| | |










Where's the kite?

It's in the box.





Where's the box?

It's under the window.

36

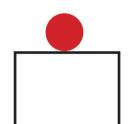



Read and match.











under

in

on




















































































Sing.







Listen and say. 🞧 💭





The cat is in the box.



Unit 15 Period 6

Find and circle. 🗟 🖟

٧



(V)an



olive

W



window



white

X



 box



taxi

ch



chair



cheese

Read and circle. Say.









3



4



in

under

on



in on under in on under

on under

in



In Unit 15 children learned: to talk about their bedroom

to ask where something is and answer using prepositions



In my country

Period 1







Listen and say. 🎧 💆



What's this?



It's an olive.





















What are these?

They're grapes.















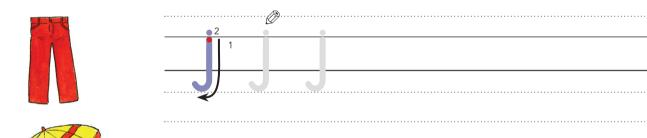






























What's this?

It's an orange.

It's big.

42





big banana

big orange

small grape

small olive












Unit 16 Period 5




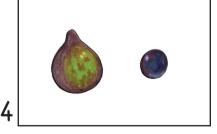
Listen and circle.

















Listen and say. \bigcap






Unit 16 Period 6

Match and say.
























big small very





















In Unit 16 children learned: to talk about things that grow in Palestine to say if items are very small, small, big or very big

My friends


Period 1














Listen and say. \bigcap







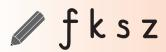












Read and circle.







2 short / tall



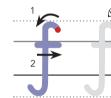
3 short / tall




4 short / tall

2 Trace and copy.

















Unit 17 Period 3



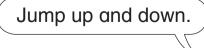


2 Listen and do.



Stand up.

Sit down.





Unit 17 Period 4

Read and match.



1 Sit

up and down.

2 Jump

up.

3 Stand

down.





Write.


















Listen and write.



This is my friend ... He's / She's ...



Listen and do.



Say. 🗩

Red t-shirt.

He's tall.



Unit 17 Period 6



he she











Read and match.









2

3



Sit down.

He's short.

She's tall.

Jump up and down.

He's tall.

Stand up.









In Unit 17 children learned: to introduce and describe a friend ___ to use and follow simple instructions



Revision

Period 1



Listen and find.









Listen and say. \bigcap




















Say. 🔽





It's under the desk.






Choose and draw. Say. 🥒 💆

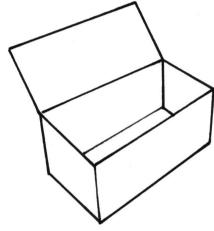




The kite is under the table.

kite car shoes doll t-shirt bike







Write and trace.



chair bed window door table box





able





0X



indow



oor





Listen and say. 🔎 🗩

















What's this?

It's a small umbrella.





big small









lt's _____ . It's ____ .

It's _____









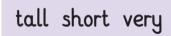



_____ . It's _____ . It's ____ .

It's _____ .














Listen and say.











56



4 W

Write and trace.



under on in



<u>under</u> an umbrella



____a chair



_____ a bed



____ a box



____a book



____a window



Match and write.



milk juice bread water egg






















bread

Picture dictionary



bed

big





door

dress



egg





face 📜





finger



friend



goat 7



goodbye



green

grape



h

hand =



head



hello



in

insect



juice



jump up and down



k



kitten



leg ʃ





lion







melon



milk {



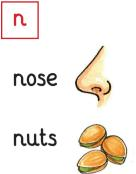
mouth

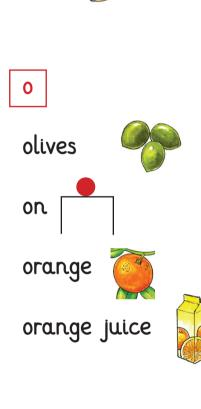


Mum






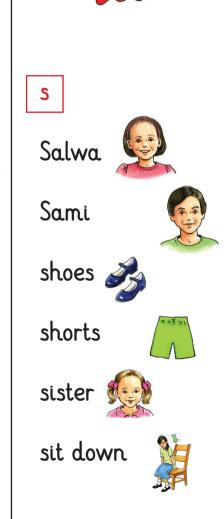


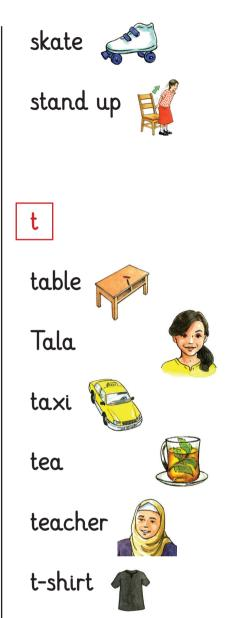


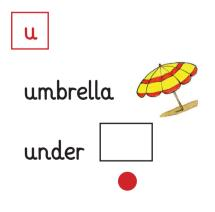




red











van

















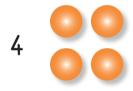



numbers

























The alphabet

apple α b bag cat dog egg fig goat


hand insect juice kitten melon m

nut

abcdefghijklm

62





nopqrstuvwxyz



Macmillan Education 4 Crinan Street, London, N1 9XW A division of Macmillan Publishers Limited Companies and representatives throughout the world

ISBN 978-0-230-40987-3

Text © Macmillan Publishers Limited 2011 Written by Wendy Arnold Design and illustration © Macmillan Publishers Limited 2011

First published 2011

All rights reserved; no part of this publication may be reproduced, stored in a retrieval system, transmitted in any form, or by any means, electronic, mechanical, photocopying, recording, or otherwise, without the prior written permission of the publishers.

Designed by Melissa Swan Illustrated by Ruth Palmer Cover design by Macmillan Publishers Limited 2011 Cover illustration/photo by Ruth Palmer

Publishing management by Hyphen S.A.

Authors' acknowledgements

The author would like to thank her wonderfully patient project manager, Tracy Traynor, and the publishing team at Macmillan, as well as all the committee in Palestine who have tirelessly given their time to this project.

The authors and publishers would like to thank the following for permission to reproduce their photographs: **Alamy**/Alan Gignoux p46, **Alamy**/Red Cover p34, **Alamy**/World Religions Photo Library p40; **Getty**/ Steve Shott p22.

Any views expressed in this publication are those of the Palestinian National Authority and represented by the Publisher on behalf of the Authority.

These materials may contain links for third party websites. We have no control over, and are not responsible for, the contents of such third party websites. Please use care when accessing them.

Although we have tried to trace and contact copyright holders before publication, in some cases this has not been possible. If contacted we will be pleased to rectify any errors or omissions at the earliest opportunity.

Printed and bound in Palestine by AR Hijjawi & Sons

2019 2017 2017 2016 2015 10 9 8 7 6 5 4 3 2



